

Message from the School

Capital Village PCS is a small learning community where learners take the lead, grow together and change the world. We are an intentionally small middle school – with no more than 45 students per grade level and two teachers in every classroom. Our community is a village focused on the interests, needs and ambitions of each individual learner, so that all learners can grow.



705 EDGEWOOD STREET NE, Washington, DC 20017
Ward 5
(202) 938-1416

Total Students (2021-22 Ever-Enrolled): 89

Local Education Agency (LEA): Capital Village PCS

Provided

Total Teachers: 15

Title-I Status: Yes

Total School Leaders: 5

Grades Served: 5, 6, 7, 8

Principal: Monica Green

School Instructional Hours

Monday:	08:30 AM - 03:30 PM
Tuesday:	08:30 AM - 03:30 PM
Wednesday:	08:30 AM - 12:30 PM
Thursday:	08:30 AM - 03:30 PM
Friday:	08:30 AM - 03:30 PM

School Uniforms Required: No Bus Line(s): D8, G8 Metro Line(s): Rhode Island Metro Before Care Offered: Yes • Cost: Sliding Scale After Care Offered: Yes • Cost: Sliding Scale

School Program Information

Arts Integration Blended Learning Restorative Justice Program School Garden

Parent Organization

Parent Organization Offered: Yes Parent Organization Contact: Not Provided Parent Organization Website: Not

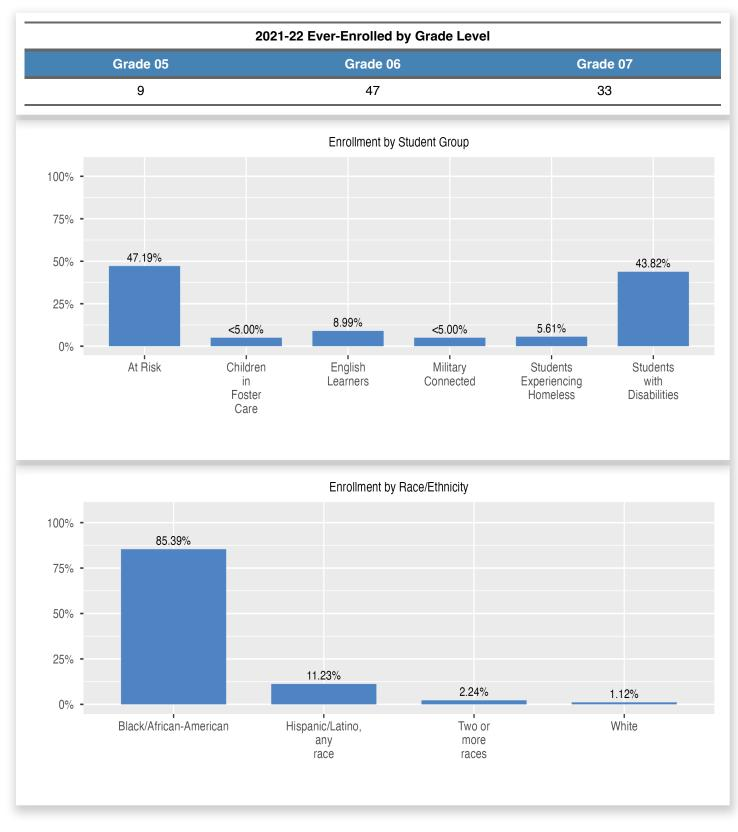
Extracurricular & Enrichment Activities

Chess Club Basketball Cheerleading Coding Dance Art Photography Entrepreneurship



28 School Enrollment

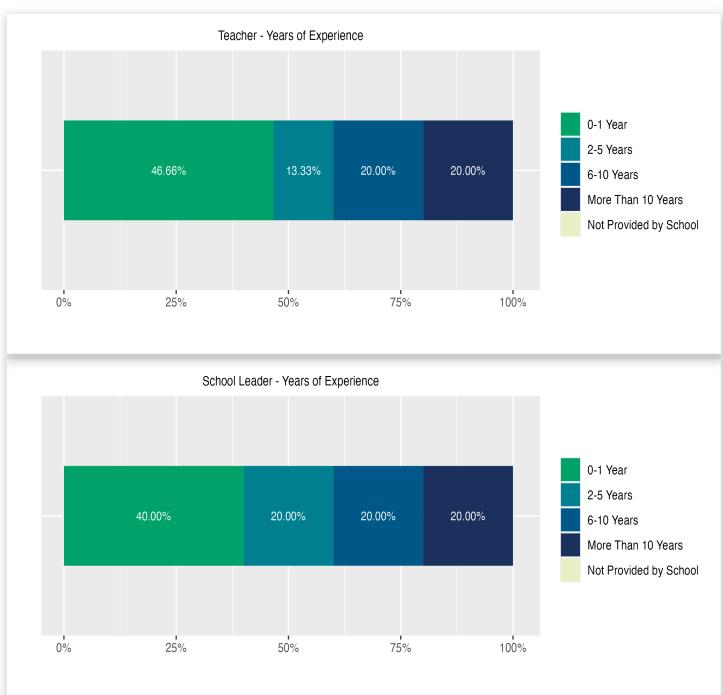
The ever-enrolled count is the total number of students who are enrolled at any point during the school year; a student who attends a school for one day or 180 days is counted the same way. For this reason, the ever-enrolled count will always be larger than the audit count.





Teacher and School Leader Data

This page includes information about teacher experience levels in DC Public Schools and public charter schools. For DC Public Schools, it also includes information about credentialed and in-field teachers.



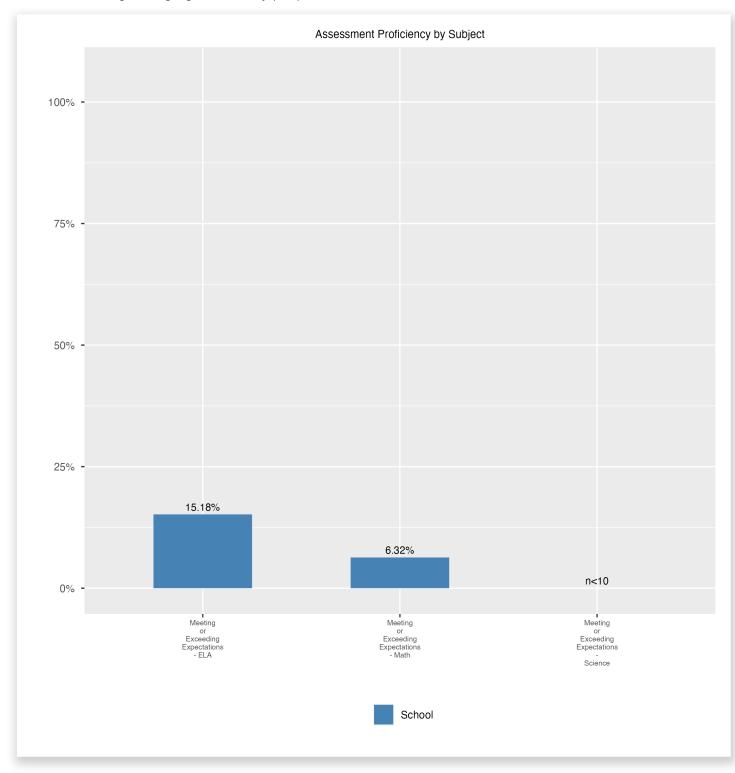
School Safety and Discipline

Information about discipline and school safety in DC, in accordance with the U.S. Department of Education's Civil Rights Data collection, including suspensions and expulsions for students, school related arrests, reported incidents of violence, bullying, and harassment are available in the OSSE Discipline report and data files (https://osse.dc.gov/page/data-and-reports-0).



Assessment Proficiency by Subject

This page shows the percentage of students meeting or exceeding grade -or course- level expectations on statewide assessments in English language arts/literacy (ELA), mathematics, and science.

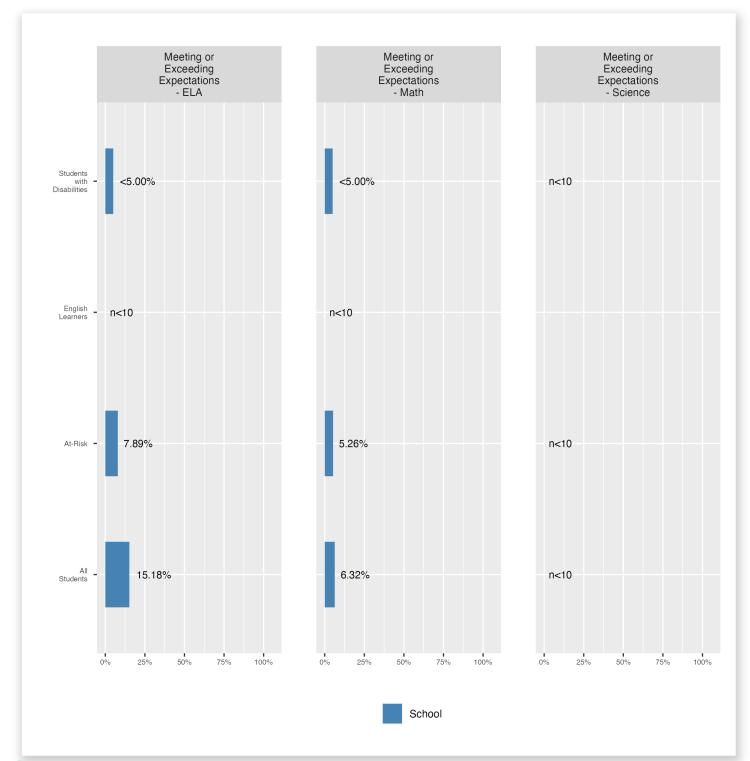






Assessment Proficiency by Group

This page shows the percentage of specific groups of students meeting or exceeding grade- or course-level expectations on statewide assessments.



Proficiency by Subject

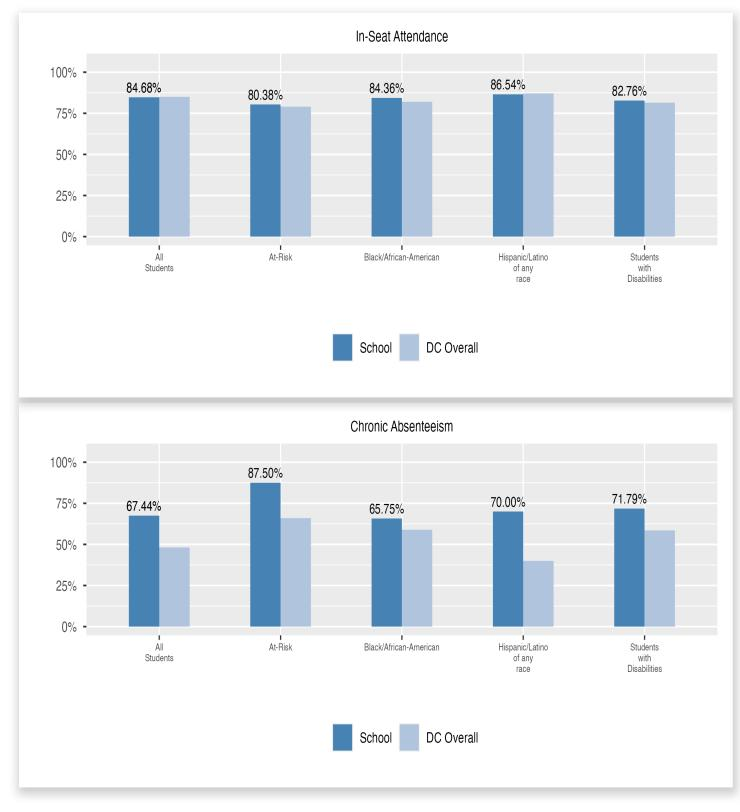
Statewide assessments in science are administered to students in grades 5 and 8, and students enrolled in high school biology. Missing data indicates that a school does not serve students required to take statewide science assessments.





Attendance

Review information on attendance below, including in-seat attendance for all students (there is a separate measure of attendance for pre-K students, since pre-K is not compulsory), and the percentage of students chronically absent, meaning that they miss at least 10% of the school days for which they are enrolled throughout the school year at the school.

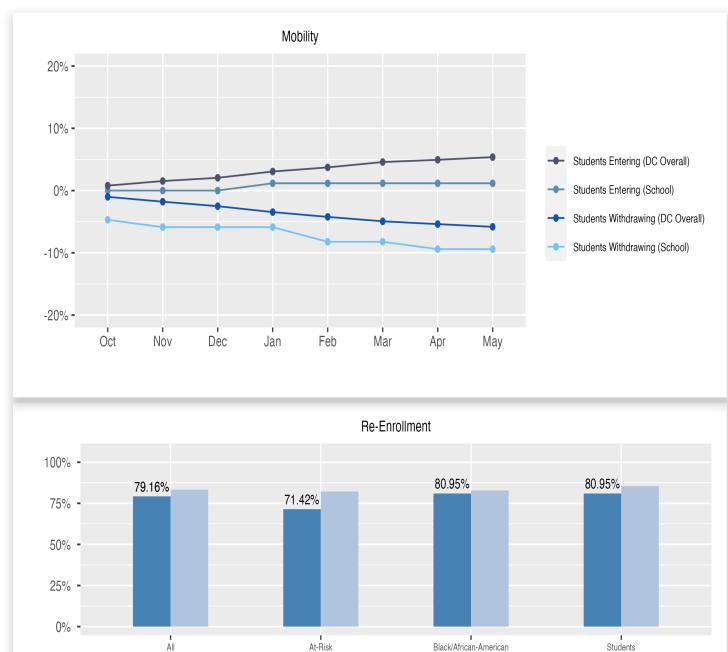






Student Enrollment Changes

Explore information on how much the population at the school changes throughout the year or from year to year. It shows information about changes in enrollment, including whether students leave or enter the school mid-year, and whether eligible students choose to re-enroll in the school.



Black/African-American

DC Overall

School

All Students



Students

with Disabilities